Comprehension

Narrative Text Structure

Side-by-Side Stories

Objective

The student will identify similarities and differences between stories.

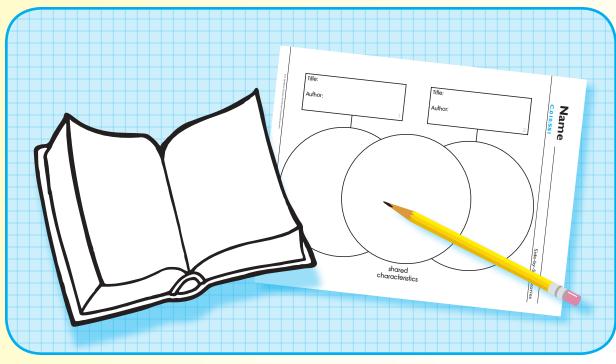


- Narrative texts Choose text within students' instructional-independent reading level range. Select two short stories that students can compare.
- Student sheet (Activity Master C.010.SS1)
- Pencil

Activity

Students record similarities and differences of story elements by completing a graphic organizer.

- 1. Provide the student with a copy of the texts and a student sheet.
- 2. The student reads or reviews both texts. Writes the story titles and authors on the graphic organizer in the designated areas.
- 3. Thinks about the story elements of each story. Decides which are unique to each story and which are shared.
- 4. Records the answers under the corresponding story title or shared area.
- 5. Continues until all story elements are recorded.
- 6. Teacher evaluation



Extensions and Adaptations

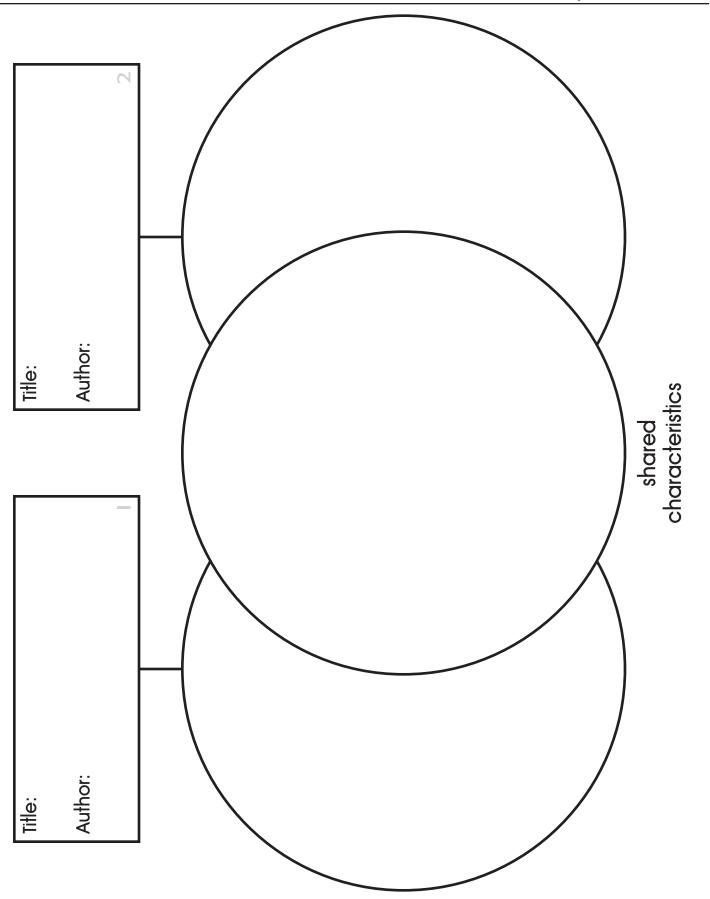
- Read and discuss two stories with a partner and complete student sheet.
- Compare narrative texts using other graphic organizers (Activity Masters C.010.SS2 and C.010.SS3).
- Compare three stories (Activity Masters C.002.SS6 and C.008.SS1).

C.010

Name

C.010.SSI

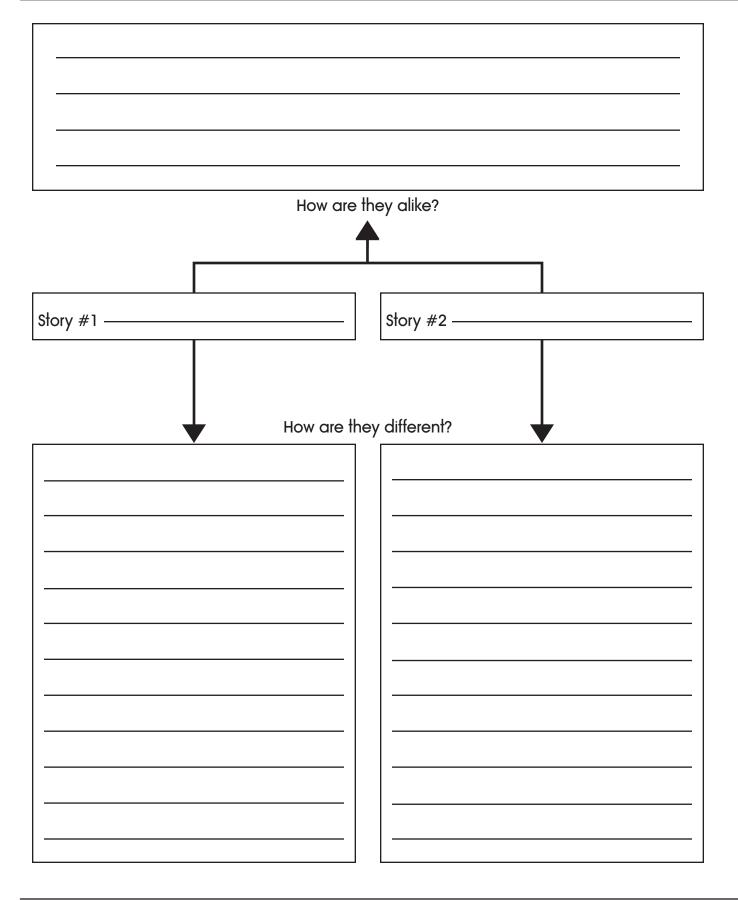
Side-by-Side Stories



Name

Side-by-Side Stories

C.010.SS2



Name

C.010.SS3

Side-by-Side Stories

Title	Author	Story #2 (characters, setting, events, problem, solution)	
Shared (characters, setting, events, problem, solution)			
Title	Author	<pre>\$ Story #1 (characters, setting, events, problem, solution)</pre>	